NPX SERIES - NPX-80R

Data Sheet

Reliability is your Security

Utilizing the latest advance design Oxygen Recombination Technology, Yuasa have applied their 80 years experience in the lead acid battery field to produce the optimum design of Sealed Lead Acid batteries.

NPX valve regulated lead-acid batteries are designed for high rate discharge applications. These batteries are used primarily where high wattage is required for a short duration. With 50% more wattage available and a 30% reduction in size over conventional batteries, NPX batteries offer a superior value.

Technical Features

Sealed Construction

Yuasa's unique construction and sealing technique ensures no electrolyte leakage from case or terminals.

Electrolyte Suspension System

All NP batteries utilize Yuasa's unique electrolyte suspension system incorporating a microfine glass mat to retain the maximum amount of electrolyte in the cells. The electrolyte is retained in the separator material and there is no free electrolyte to escape from the cells. No gels or other contaminants are added.

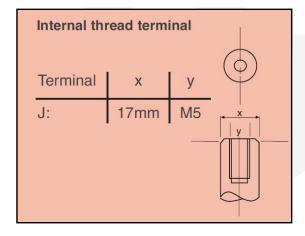
Control of Gas Generation

The design of Yuasa's NP batteries incorporates the very latest oxygen recombination technology to effectively control the generation of gas during normal use.

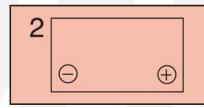
Low Maintenance Operation

Due to the perfectly sealed construction and the recombination of gasses within the cell, the battery is almost maintenance free.

Terminals



Layout





Terminals

NP batteries are manufactured using a range of terminals which vary in size and type. Please refer to details as shown.

Operation in any **Orientation**

The combination of sealed construction and Yuasa's unique electrolyte suspension system allows operation in any orientation, with no loss of performance or fear of electrolyte leakage.

Valve Regulated Design

The batteries are equipped with a simple, safe, low pressure venting system which releases excess gas and automatically reseals should there be a build up of gas within the battery due to severe overcharge. Note. On no account should the battery be charged in a sealed container.

General Specifications

Nominal Capacity (Ah)	NPX-80
20hr to 1 .75vpc	20
W/Cell to 1.67 End Voltage (15min. rate)	80
Voltage	12
Energy Density (Wh./L. ³ 10hr)	83.2
Specific Energy (Wh./kg.10hr)	31.2
Int. Resistance (m.Ohms)	7.5
Maximum discharge (A)	360
Short Circuit current (A)	780
Dimensions (mm)	
Length	181
Width	76.2
Height overall	167.0
Weight (Kg)	6.60
Terminal	M5
Layout	2
Terminal Torque Nm	

Data Sheet

NPX SERIES - NPX-80R

Lead Calcium Grids

The heavy duty lead calcium alloy grids provide an extra margin of performance and life in both cyclic and float applications and give unparalleled recovery from deep discharge.

Long Cycle Service Life

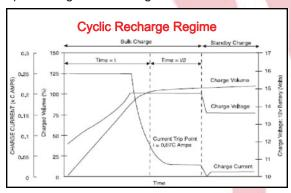
Depending upon the average depth of discharge, over a thousand discharge/charge cycles can be expected.

Float Service Life

The expected service life is five years in float standby applications.

Separators

The use of the special separator material provides a very efficient insulation between plates preventing inter-plate short circuits and prohibiting the shedding of active materials.





Long shelf Life

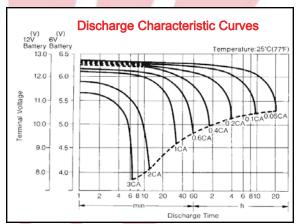
The extremely low self discharge rate allows the battery to be stored for extended periods up to one year at normal ambient temperatures with no permanent loss of capacity.

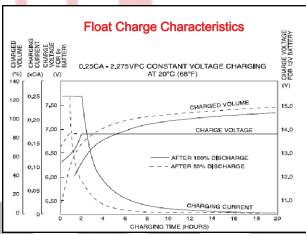
Operating Temperature Range

The batteries can be used over a broad temperature range permitting considerable flexibility in system design and location.

Charge – 15°C to 50°C Discharge – 20°C to 60°C

Storage – 20°C to 50°C (fully charged battery)





NPX Watts per Cell to 1.67 End Voltage					
	5 Min	10 Min	15 Min	20 Min	
NPX-25	47	31	23	18	
NPX-35	66	45	35	29	
NPX-50	94	60	50	38	
NPX-80	155	104	80	65	
NPX-100	185	125	95	75	
NPX-150	285	200	150	120	



Yuasa Battery Inc.

2901 Montrose Ave Laureldale, PA 19605 www.yuasabatteries.com

Registered number 1548820

Cat. No. NPX-80R February 2011

D: 4	
Distributed b	W